



















Unique Characteristics



Laminar Heatsink®

Designed and internationally patented by ATP to maximize the lifespan of our new generation of high performance LED luminaires.



Exclusive ATP Laminar Reflector®

Designed to achive the best uniformity on street lighting installations by our LR® patented system.



ATP Polymeric Materials

Latest generation of ATP polymeric materials. Our exclusive formula of polymers gives way to T5 and S7 ATP materials. Materials especially designed to satisfy the maximum resistance.



Immune to Corrosion

Built with raw materials that are not susceptible to corrosion.



IP66+ Totally Hermetic

Several devices assure sealing of the luminaire in any situation, providing full protection to all elements in the interior.



IK10+ More than Vandal-Proof

Over 50 Joules impact tests approved. This is more than 200% IK EN 50102 Standard.



Electrical Shock Free

Insulating materials that do no conduct electricity avoiding any electrocution danger.



100% Recyclable

Built with 100% recyclable and cost effective reusable materials; reducing waste to 0%.



10 year warranty

The highest warranty in the field.







Standard colours

Other colours available on demand.





Technical specifications

Coupling

Ø 50 mm.

Adaptor

Ø 60 mm.

LED voltage

220-240 V 50-60 Hz

Electronic discharge voltage

208-277 V 50-60 Hz

Electromagnetic discharge voltage

230 V 50 Hz / 220 V, 240 V 60 Hz

Recommended maximun height

Weight without gear

2,35 Kg.

Photocell

On request.

Certificates







ANCE



ISSOP





AENOR

Protection grades





Exclusive technology





Electrical class



Warranty



Available optics





HPS / MH



55W Max.

50W Max.



55W Max.



Dimensions

55W Max.



ENEC

Certification CB

470 -









				- 1	
-11	ım	ina	Ire	\mathbf{d}	a†a
	4111	пп		Q,	чи

Nominal voltage and power factor*

220 - 240 V 50 - 60 Hz $\mid \geq 0.95 (@230 \text{ V})$

Operating temperature

-35 ... +35°C

0,26%

UFF

LED configuration

Number of high power ceramic LED

12 LED

Chromatic Rendering Index (CRI)

>70

Output current

500 mA

Output voltage range

Real efficiency

110,2 Lm/W

Power consumption (module + control gear)

27 W

Luminaire output flux

Colour temperature**

2.974 Lm

4000 K

Life time at 35°C

100.000 h

Luminous flux maintenance ***

L90B10 100.000 h

34 - 36 Vdc

Luminaire output flux measured with A5 Optic and 4000K colour temperature. A $\pm 5\%$ tolerance in electrical parameters and output flux could be due to the continuous improvement in our LED modules and electronic control gears tolerance.

- 120-277 V 50-60 Hz available upon request.
- ** Any other colur temperature upon request.
- Luminous flux maintenance value at 25°C operating temperature based on LM-80 LED manufacturer data.



In ATP we don't work with theorical data. We offer real photometric data to our customers, measured in our Photometric Laboratory following the strict guidelines for LED luminaires of the Spanish Lighting Commitee









				- 1	
-11	ım	ina	Ire	\mathbf{d}	a†a
	4111	пп		Q,	чи

Nominal voltage and power factor*

220 - 240 V 50 - 60 Hz $\mid \geq 0.95 (@230 \text{ V})$

Operating temperature

-30 ... +35°C

0,26%

UFF

LED configuration

Number of high power ceramic LED

24 LED

Chromatic Rendering Index (CRI)

>70

Output current

700 mA

Output voltage range

Real efficiency

116 Lm/W

Power consumption (module + control gear)

52 W

Luminaire output flux

Colour temperature**

6.030 Lm

4000 K

Life time at 35°C

100.000 h

Luminous flux maintenance ***

L80B10 76.000 h

68 - 72 V

Luminaire output flux measured with A5 Optic and 4000K colour temperature. A $\pm 5\%$ tolerance in electrical parameters and output flux could be due to the continuous improvement in our LED modules and electronic control gears tolerance.

- * 120-277 V 50-60 Hz available upon request.
- ** Any other colur temperature upon request.
- Luminous flux maintenance value at 25°C operating temperature based on LM-80 LED manufacturer data.



In ATP we don't work with theorical data. We offer real photometric data to our customers, measured in our Photometric Laboratory following the strict guidelines for LED luminaires of the Spanish Lighting Commitee

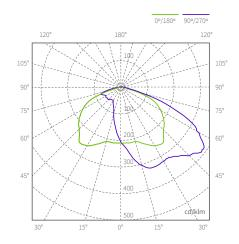


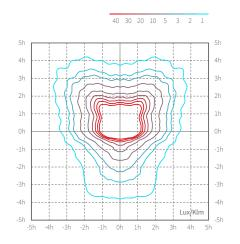


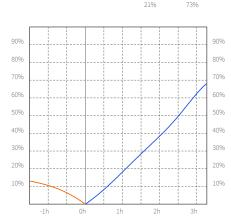












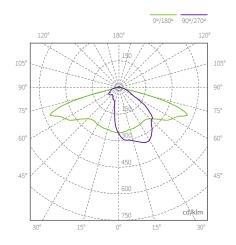
Diagrams correspond to:

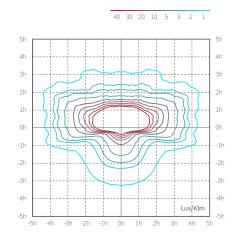
LED55

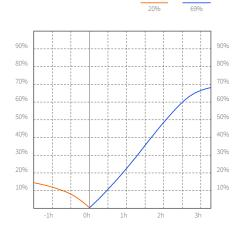












Diagrams correspond to: LED55



EDITION 171120

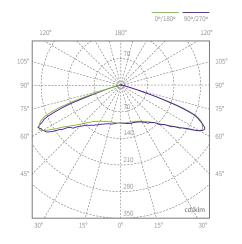
Download files on our website.

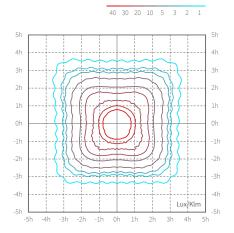


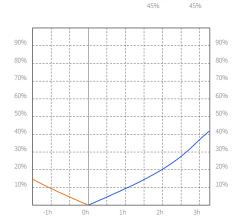












Diagrams correspond to: LED55

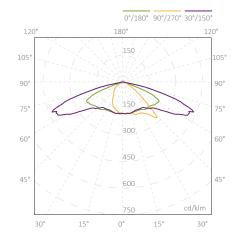


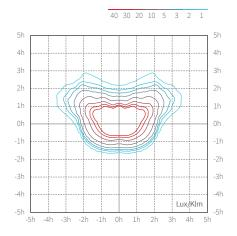
Download files on our website.

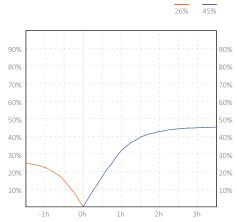












Diagrams correspond to: HPS 50 W

.IES

Download files on our website.





Technical Specifications

Control Gears

All ATP Luminaires are supplied with:

Possibility of standard or bi-power magnetic control gears. Standard magnetic control gear system includes: Double level ballast with thermal protection.

Capacitor with silicone wiring.

Independent ignitor which provides a longer operating gear lifetime.

Bi-power magnetic control gear system includes: Double level ballast with thermal protection. Capacitor with silicone wiring.

Independent ignitor which provides a longer operating gear lifetime. Relay to switch power level.

LED Luminaires are supplied with programmable constant current control gears and support remote Wireless Street Lighting Control Management System. Voltage 220-240 V 50-60 Hz and 120-277 V 50-60 Hz upon request.

Standard electronic control gears feature: High over voltage protection up to 10kV. Thermal protection.

Programmable functions:

Dynamic dimming depending on the night duration and programmed time schedules. (Up to 6 different levels).

DALI interface that allows sensor or Wireless Street Lighting CMS connectivity.

Dimming via an external command line.

Dimming via mains voltage amplitude (on request).

Constant lumen output (CLO).

Temperature protection of the LED module (on request).

Presence sensor connectivity (on request).

LED module end-of-life signal (on request).

Electrical Wiring

Certified by CENELEC HAR trademark. Insulated with fireproof V0 class silicones (self-extinguishing). Double insulation hoses with V0 class silicone. Tube connector IP68.

Resistance to corrosion

Materials are totally resistant to corrosion. Screws made of stainless steel.

Materials

Made of reinforced technical polymers submitted to 3000 hours of UV radiation (S/UNE 53104/86). Colour alteration is not shown.

Diffuser made of transparent tropicalized thermo-polymer, T5, stabilized against UV radiation

Maintenance

Maintenance is not required. Easy cleaning (external and the inside) using water and soap applied with sponge. Independent and extractable lamp trays, without tools, for an easy handling.

Vandal proof

The materials as well as the constructive feature, confer, ATP Light Fixtures, an extremely impact resistance. This resistance doubles IK10 standards, established by the UNE-EN 50102/A1 norm.

Flectrical Class

Class II

Protection grades

Integral sealing IP66. Impact resistance IK10.

Certificates

CE: European Conformity mark. Certified for HPS, MH and LED.

N: Spanish association of standardization and certification. Certified for HPS and

ENEC: European Norms Electrical Certification. Certified for HPS and MH.

NOM-ANCE: Association of standardization and certification of the electrical sector. NOM is specific for electric products.

ISSOP stamp, which distinguishes enterprises whose manufactured products do not have planned obsolescence.

IECEE: IEC System of Conformity Assessment Schemes for Electrotechnical Equipment and Components. CB (IECEE) Certification Number: ES1717.

















